PORT FOLIO



PITCHA BUKKAVESA

FORMER FAÇADE DESIGN ENGINEER



PITCHA BUKKAVESA

CAREER PATH

- June 2018 : Graduated from Chulalongkorn University (Civil engineering)
- July 2018 : Started working as façade design engineer
- September 2018 : THE PARQ project (curtain wall and glass design)
- February 2019 : THE STRAND project (curtain wall and glass design)



 Façade is one of the most suspicious word among the engineers

Actually Façade means Shell where exterior from part of the building .

Façade can describe owner's identity to show the most unique things out of owner's characteristic .

 And What about Façade design engineer ?

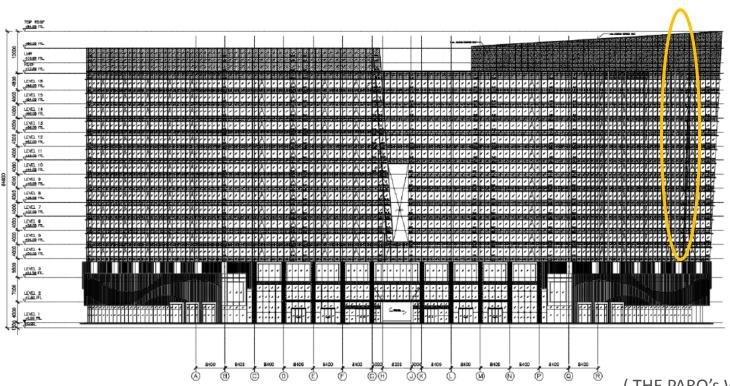
They are a group of people seeking for new technique and new calculation to make creative design possible . WHAT FAÇADE ACTUALLY IS ?

11

MODEL OF CURTAIN WALL

FROM : STAADPRO PROGRAMME

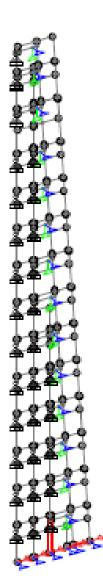
The PARQ is a mixed-use development composed of offices and modern retail. Located on area 320000 square meters near Queen Sirikit national convention hall, the PARQ is outstanding building with different type of façade works such as sunshade, fin and wing curtain wall which extending out of the building











(THE PARQ 's SUNSHADE WING MODEL)

FROM : STAADPRO PROGRAMME

The strand thonglor is mixed-use development with public space in podium and residence in tower .however there are many sizes of glass panel and to solve this problem . It's necessary to split model into 4 types as show .

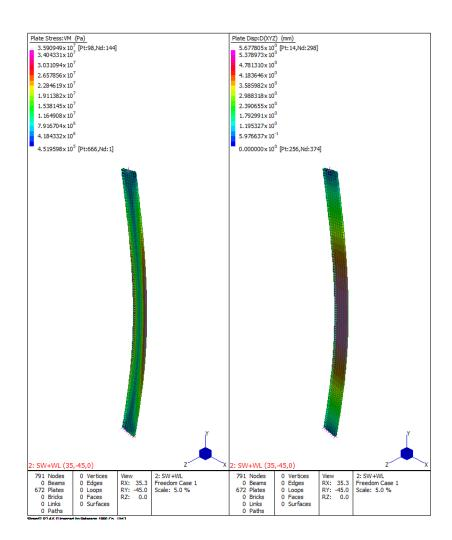


(THE STRAND'S CURTAIN WALL MODEL)

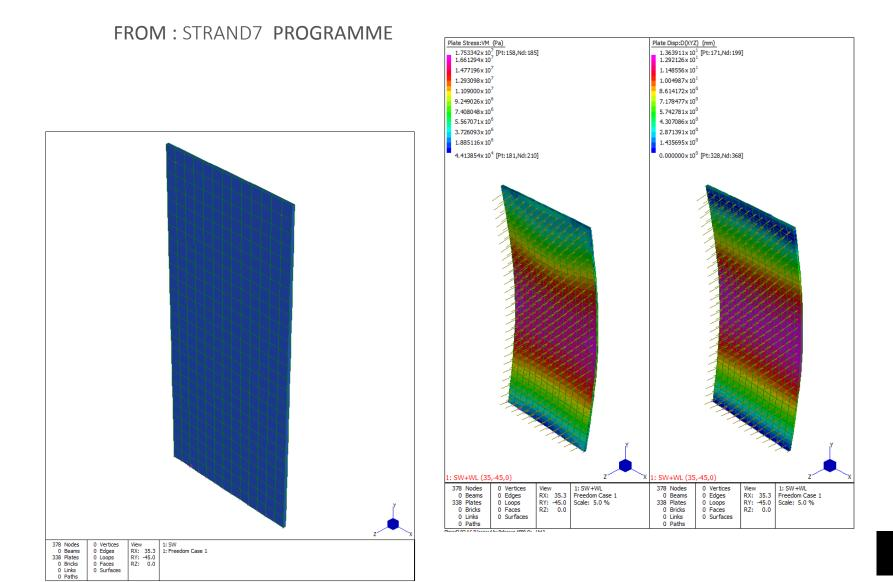
MODEL OF GLASSES

FROM : STRAND7 PROGRAMME

• Rib glass



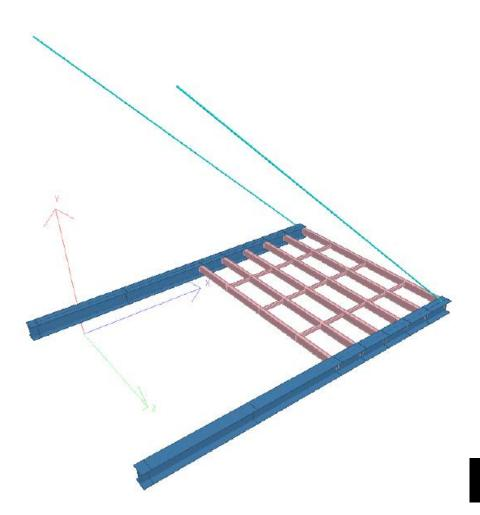
• 2 floor face glass with spider



MODEL OF STEEL

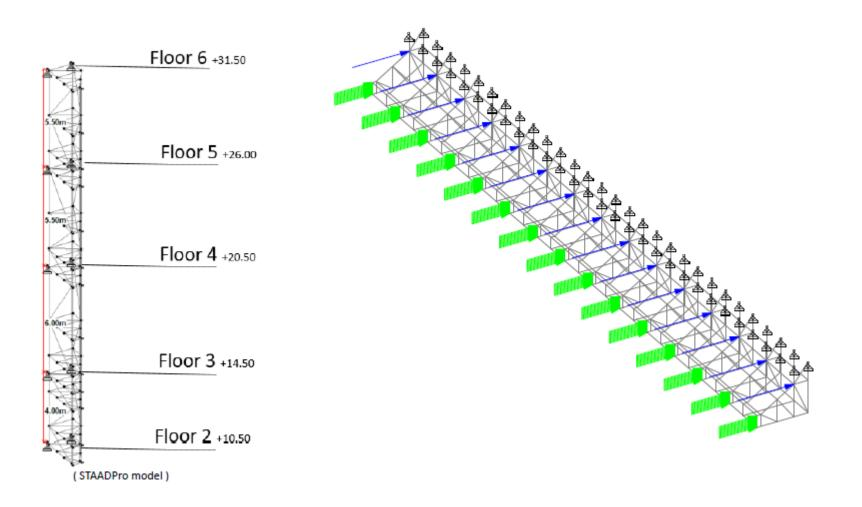
• PLATFORM

(FROM : STAADPRO PROGRAMME)





(FROM : STAADPRO PROGRAMME)



CALCULATION SHEET

